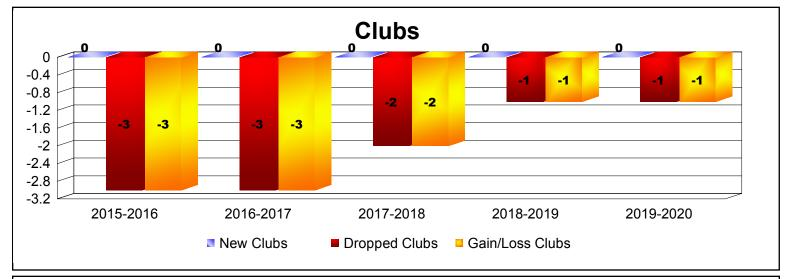
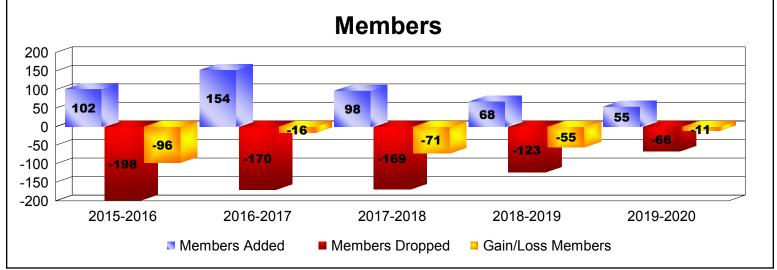
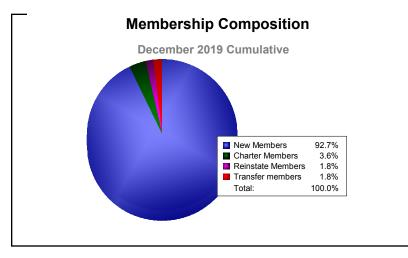
District 7 I

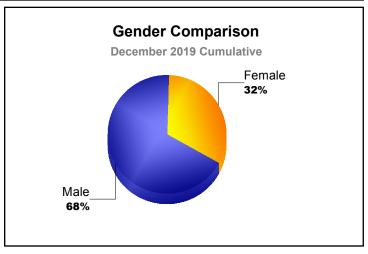
As of December 2019 Cumulative

Year	New Clubs	Dropped Clubs	Gain/ Loss Clubs	New Members	Charter Members	Reinstate Members	Transfer Members	Total Member Added	Total Members Dropped	Gain/ Loss Members
2015-2016	0	-3	-3	93	0	9	0	102	-198	-96
2016-2017	0	-3	-3	130	1	10	13	154	-170	-16
2017-2018	0	-2	-2	83	1	2	12	98	-169	-71
2018-2019	0	-1	-1	61	0	5	2	68	-123	-55
2019-2020	0	-1	-1	51	2	1	1	55	-66	-11
Average	0	-2	-2	84	1	5	6	95	-145	-50









MBR0065 Page 1 of 1 1/6/2020 4:35:21AM